
Proven - Production - Profit GREENDALE merinos



AMSEA SUPERIOR SIRE TOP 50 REPORT | REPORT #29 | 2023

'Greendale Merinos - home of the highest-ranking genetics in Australia'



The MERINO SUPERIOR SIRES REPORT #29,

Has definitely provided some exciting and insightful results that solidify Greendale Merinos at the forefront of the merino industry for genetic production and proven performance.

Greendale Merinos currently has the highest-ranking cohort of sires in the country.

The recent **MSS29 Superior Sire Top 50 Report** saw Greendale rams, 190435 and 200734 rank as #1 and #2 (respectively) in the Top 50 FP+ sires and as #2 and #7 (respectively) for the Top 50 MP+ sires (which compared over 430 sires entered in national sire evaluations from 2018-2022. *(pages 5-7)*.

In the **ALL TIME TOP 50 SIRES REPORT (1989-2022)** (pages 6-8) Greendale sires 190435 ranked #1, 200734 #2, 150018 #5 and 120012 #18 for FP+, with sires 190435 ranked #3, 150018 #8 and 200734 #9 for MP+.

A recognisable difference for Greendale genetics is the retention of profitable productivity all through the animal's life. Currently in our annual ewe shearing all ewes cut 7.3kg on average at 17.2 microns, after rearing 102% lambs in the 2022 season.

Our business is **completely commercially focused** aiming to produce the most efficient, productive, and profitable Merino under realistic, commercial **paddock** conditions. Our focus is return per hectare on the most commercially viable traits of a merino wool producing enterprise.

This report highlights the recent performances and industry status of our highest performing sires and shows the current Greendale sire evaluation entries. (pages 9-10).

The 2024 Greendale Superior Semen Sire Catalogue is out now with more information provided on these industry leading Sires. All sires listed have an independent visual score and structural evaluation conducted by highly experienced sheep classer, Allan Casey.

For full visual scores, evaluations and videos of semen sires please contact greendalemerinos2@outlook.com


We look forward to working with you in 2024.

Kind Regards, Alan and Miranda McGufficke Mobile | Alan McGufficke - 0429448078 Email | greendalemerinos2@outlook.com Website | www.greendalemerinos.com.au

Greendale Report Features:










AMSEA Merino Superior Sires TOP 50 SIRES



** ALL DATA SHOWN IS SOURCED DIRECTLY FROM THE AMSEA MERINO SUPERIOR SIRES – TOP 50 SIRES – REPORT 29 **



merinos

AMSEA Merino Superior Sires TOP 50 SIRES – FP+ INDEX

MERINO Superior Sires

Table 4: Top 50 sires ranked on FP+ index

Sires entered between 2018 and 2022, plus MLP (sires New in MSS29 indicated)

Rank	Sire		FP+	YCFW	ACFW	YFD	YSS	WR	YTOP	YCULL	POLL
1	Greendale, 190435	MSS29	199	35.9	33.4	-3.1	3.5	0.01	-9	10	PH
2	Greendale, 200734	MSS29	196	27.2	29.0	-4.3	0.0	-0.03	-14	17	PH
3	Tallawong Merinos, 150280		192	22.5	20.1	-2.7	7.2	0.05	4	-4	PP
4	Roseville Park Poll, 190072		190	43.8	37.6	-2.2	2.2	-0.14	19	-16	PH
5	Deep Dene Poll, 170472	MSS29	187	27.4	23.8	-1.6	8.6	0.06	-0	0	PH
6	Tallawong Merinos, 180085	MSS29	186	20.6	22.7	-3.3	1.3	0.06	-4	4	PH
7	Yalgoo, 170537	MSS29	185	41.0	31.6	-2.0	2.5	0.01	17	-14	PH
8	Hazeldean, 000266	MSS29	180	28.1	22.1	-2.9	1.6	-0.02	1	-1	PH
9	Grassy Creek, 180553	MSS29	179	30.2	30.1	-1.5	2.8	0.26	2	-2	PH
10	Kooringal, 130519		177	8.0	11.4	-2.8	5.3	0.07	-18	23	НН
11	Turkey Lane, 200042	MSS29	177	26.9	17.4	-3.1	-3.9	0.06	7	-6	PP
12	Hazeldean, 000113		177	32.6	23.5	-2.6	1.7	-0.04	5	-4	PH
13	Greendale, 120012		176	22.5	19.4	-3.4	-0.8	-0.01	2	-2	НН
14	Yarrawonga, 170193		175	19.8	22.9	-2.1	4.7	0.09	-2	2	НН
15	Cressbrook, 180072	MSS29	175	19.5	15.9	-2.7	5.8	-0.00	-0	0	PH
16	Billandri Poll, 180705		174	29.0	19.4	-1.2	8.4	0.01	-1	1	PP
17	GRASS, 192021	MSS29	174	27.6	15.9	-1.9	3.4	0.09	-3	3	PH
18	Avington Poll, 160047		174	1.0	4.3	-3.6	2.6	0.02	-18	24	PP
19	Wattle Dale, 190730	MSS29	174	44.3	28.8	-1.4	2.2	0.10	7	-7	PH
20	Billandri Poll, 192604	MSS29	173	35.0	25.5	-1.0	1.7	0.20	30	-22	PP
21	Billandri Poll. 160972		173	30.2	23.6	-1.3	2.1	0.11	6	-5	PP
22	Boolading Blues Poll, 180418	MSS29	171	44.8	36.0	-0.3	1.3		-18	23	PH
23	Roseville Park Poll, 171133	MSS29	171	25.8	26.6	-3.0	-5.2	-0.02	18	-15	PP
24	O'Brien Poll, 190455		171	31.3	23.6	-1.7	2.6	-0.01	3	-3	PH
25	Hazeldean, 11.3542 (Hugh)		171	29.6	24.6	-2.7	-0.2	0.06	-6	7	PH
26	Redlands KI, 180102		171	23.8	18.2	-3.6	-3.5	-0.06	3	-3	PP
27	Gelton Poll, 190140	MSS29	171	33.9	28.0	-1.5	-2.0	0.00	2	-2	PH
28	Belmont Park Poll, 190553	MSS29	170	40.0	30.6	-0.8	5.5	-0.05	-6	6	PP
29	Richmond, 170013		170	24.1	20.1	-1.4	3.9	0.13	26	-20	PH
30	Turkey Lane, 170055		170	23.3	14.7	-3.7	-3.7	-0.01	-3	3	PH
31	Wiringa Park Poll, 180755		170	31.6	25.6	-1.6	-0.1	0.01	-6	6	PH
32	The Yanko, 190310	MSS29	170	30.7	29.8	-1.1	1.2	0.11	-7	8	PH
33	Karori, 150222	ocz	170	8.6	4.1	-2.3	6.7	0.06	4	-4	НН
34	Petali Poll, 150697		170	24.6	11.8	-1.0	6.5	0.28	9	-8	PP
35	Anderson Poll, 190669	MSS29	170	29.5	18.7	-1.0	6.0	0.20	10	-9	PP
36	Yalgoo, 120043	modes	169	7.9	5.4	-3.4	0.4	0.05	6	-6	PH
37	Yalgoo, 150313		169	21.9	17.6	-2.9	-1.3	-0.00	3	-3	НН
38	Woodyarrup, 170313		169	31.3	32.0	-1.4	1.0	0.06	1	-1	НН
39	Wattle Dale, 140754		169	30.5	22.2	-2.6	1.1	-0.06	15	-13	PH
40	Yalgoo, 160070		169	23.0	19.9	-3.3	-3.9	0.02	-1	1	PP
41	Rocklyn, 190204	MSS29	169	27.2	18.0	-1.0	6.1	0.07	12	-10	PP
42	Glenerin, 170429		169	37.8	34.6	-0.3	3.0	0.13	10	-9	PP
43	One Oak Poll, W17002		169	21.5	14.7	-0.5	1.5	0.49	-4	4	
44	Centre Plus Poll, 707350	MSS29	168	20.4	9.4	-1.2	3.3	0.33	10	-9	PP
45	Tallawong Merinos, 170511	moded	168	19.5	18.8	-2.9	-0.2	0.09	-12	14	PP
46	Billandri Poll, 130641		168	27.5	23.3	-1.4	-0.2	0.16	-12	2	PP
47	Nerstane, 160404	MSS29	167	33.2	28.4	-2.8	-6.0	0.03	-16	20	НН
48	Centre Plus Poll, 907707	MSS29	167	27.5	22.9	-2.1	-2.5	0.03	-10	10	PP
49	Merinotech WA Poll, 188490	MSS29	167	22.8	14.4	-0.0	8.2	0.13	-3	3	PP
50	The Ridge Poll, 200048	MSS29	166	14.5	3.7	-2.1	0.2	0.27	9	-8	PP

Further information on the POLL results can be found on pages 14-15 and 78-79.



merinos

AMSEA Merino Superior Sires TOP 50 SIRES – MP+ INDEX

MERINO Superior Sires

Table 3: Top 50 sires ranked on MP+ index


Sires entered between 2018 and 2022, plus MLP (sires New in MSS29 indicated)

23 10 -16 -2 -7 -22 17 -14	POLL ¹ PH PH PH PH PH PH PH PH
10 -16 -2 -7 -22 17 -14	PH PH PH PH PP
-16 -2 -7 -22 17 -14 7	PH PH PH PP
-2 -7 -22 17 -14 7	PH PH PP PH
-7 -22 17 -14 7	PH PP PH
-22 17 -14 7	PP PH
17 -14 7	PH
-14 7	
7	
	PH
	HH
4	
-4	PP
-9	PP
0	PH
-9	PP
9	PP
-2	PH
6	PP
6	PH
	PH
_	PP
	PH
-	PH
	PP
	PP
	PH
_	PP
	HH PP
	PH
	PH
	PP
	PH
	PH
	HH
	HH
	PH
	PP
	HH
	PH
	PP
	PP
	PH
	PH
0	
	4 -9 -8 8 -5 6 3 3 -13 7 -4 -1 10 -4 -4 -1 20 -3 -1 2 -4 -8 7 20 -6 -2 7 13 -9 -9 -9 -9 -9 -9 -9 -9 -9 -9

¹ Further information on the POLL results can be found on pages 14-15 and 78-79.



AMSEA Merino Superior Sires ALL TIME TOP 50 SIRES



** ALL DATA SHOWN IS SOURCED DIRECTLY FROM THE AMSEA MERINO SUPERIOR SIRES – ALL TIME TOP 50 SIRES – REPORT 29 **



AMSEA Merino Superior Sires ALL TIME TOP 50 SIRES – FP+ INDEX

MERINO Superior Sires

Table 3: All time top 50 sires ranked on FP+ index

Sires entered between 1989 and 2022 (sires New in MSS29 indicated)

	Only Ultra/Superfine a	and Fine/Fin									
Rank	Sire		FP+	YCFW	ACFW	YFD	YSS	WR	YTOP	YCULL	POLL ¹
1	Greendale, 190435	MSS29	199	35.9	33.4	-3.1	3.5	0.01	-9	10	PH
2	Greendale, 200734	MSS29	196	27.2	29.0	-4.3	0.0	-0.03	-14	17	PH
3	Tallawong Merinos, 150280		192	22.5	20.1	-2.7	7.2	0.05	4	-4	PP
4	Roseville Park Poll, 190072		190	43.8	37.6	-2.2	2.2	-0.14	19	-16	PH
5	Greendale, 150018		188	30.9	30.1	-2.5	5.4	0.04	-4	4	PH
6	Deep Dene Poll, 170472	MSS29	187	27.4	23.8	-1.6	8.6	0.06	-0	0	PH
7	Tallawong Merinos, 180085	MSS29	186	20.6	22.7	-3.3	1.3	0.06	-4	4	PH
8	Yalgoo, 170537	MSS29	185	41.0	31.6	-2.0	2.5	0.01	17	-14	PH
9	Woodyarrup, 140149		181	41.6	39.3	-1.4	0.9	0.16	0	-0	HH
10	Hazeldean, 000266	MSS29	180	28.1	22.1	-2.9	1.6	-0.02	1	-1	PH
11	Hazeldean, 12.4030		180	38.0	35.6	-1.6	-0.0	0.06	16	-13	HH
12	Grassy Creek, 180553	MSS29	179	30.2	30.1	-1.5	2.8	0.26	2	-2	PH
13	Kooringal, 130519		177	8.0	11.4	-2.8	5.3	0.07	-18	23	HH
14	Turkey Lane, 200042	MSS29	177	26.9	17.4	-3.1	-3.9	0.06	7	-6	PP
15	Yalgoo, 080068		177	11.8	11.4	-2.9	2.5	0.01	4	-3	HH
16	Hazeldean, 000113		177	32.6	23.5	-2.6	1.7	-0.04	5	-4	PH
17	Connewarran, 0040		176	25.5	28.4	-2.3	2.4		9	-8	HH
18	Greendale, 120012		176	22.5	19.4	-3.4	-0.8	-0.01	2	-2	HH
19	Yarrawonga, 170193		175	19.8	22.9	-2.1	4.7	0.09	-2	2	HH
20	Woodpark Poll, 130431		175	28.7	17.0	-2.9	-1.9	0.17	-2	3	PH
21	Cressbrook, 180072	MSS29	175	19.5	15.9	-2.7	5.8	-0.00	-0	0	PH
22	Billandri Poll, 180705		174	29.0	19.4	-1.2	8.4	0.01	-1	1	PP
23	GRASS, 192021	MSS29	174	27.6	15.9	-1.9	3.4	0.09	-3	3	PH
24	Avington Poll, 160047		174	1.0	4.3	-3.6	2.6	0.02	-18	24	PP
25	Wattle Dale, 190730	MSS29	174	44.3	28.8	-1.4	2.2	0.10	7	-7	PH
26	One Oak No. 2, BL11-104		173	25.6	25.7	-2.0	1.9	0.10	0	-0	
27	Billandri Poll, 192604	MSS29	173	35.0	25.5	-1.0	1.7	0.20	30	-22	PP
28	Billandri Poll, 160972		173	30.2	23.6	-1.3	2.1	0.11	6	-5	PP
29	Centre Plus Poll, 407445		172	18.0	13.3	-2.3	1.6	0.11	-3	3	PH
30	Yiddinga, 195		172	16.7	13.2	-2.0	6.1	0.14	-2	2	HH
31	Boolading Blues Poll, 180418	MSS29	171	44.8	36.0	-0.3	1.3		-18	23	PH
32	Roseville Park Poll, 171133	MSS29	171	25.8	26.6	-3.0	-5.2	-0.02	18	-15	PP
33	O'Brien Poll, 190455		171	31.3	23.6	-1.7	2.6	-0.01	3	-3	PH
34	Hazeldean, 11.3542 (Hugh)		171	29.6	24.6	-2.7	-0.2	0.06	-6	7	PH
35	Petali Poll, 110562		171	19.8	13.0	-2.8	-2.9	0.17	19	-15	PP
36	Redlands KI, 180102		171	23.8	18.2	-3.6	-3.5	-0.06	3	-3	PP
37	Gelton Poll, 190140	MSS29	171	33.9	28.0	-1.5	-2.0		2	-2	PH
38	Merinotech WA Poll, 2295		171	26.7	22.1	-0.9	2.0	0.19	-3	3	PP
39	Belmont Park Poll, 190553	MSS29	170	40.0	30.6	-0.8	5.5	-0.05	-6	6	PP
40	Richmond, 170013		170	24.1	20.1	-1.4	3.9	0.13	26	-20	PH
41	Turkey Lane, 170055		170	23.3	14.7	-3.6	-3.7	-0.01	-3	3	PH
42	Wiringa Park Poll, 180755		170	31.6	25.6	-1.6	-0.1	0.01	-6	6	PH
43	The Yanko, 190310	MSS29	170	30.7	29.8	-1.1	1.2	0.11	-7	8	PH
44	Karori, 150222	MUGES	170	8.6	4.1	-2.3	6.7	0.06	4	-4	нн
45	Petali Poll, 150697		170	24.6	11.8	-1.0	6.5	0.28	9	-8	PP
46	Anderson Poll, 190669	MSS29	170	29.5	18.7	-1.0	6.0	0.20	10	-9	PP
47	Yalgoo, 120043	WOOZS	169	7.9	5.4	-3.4	0.4	0.05	6	-6	PH
48	Yalgoo, 150313		169	21.9		-2.9		-0.00		-3	HH
	* '				17.6		-1.3		3		
49	Yalgoo, 130261		169	12.7	10.9	-3.3	-1.0	0.06	25	-19	HH
50	Woodyarrup, 170313		169	31.3	32.0	-1.4	1.0	0.06	1	-1	HH

¹ Further information on the POLL results can be found on pages 14-15 and 78-79.



merinos

AMSEA Merino Superior Sires TOP 50 SIRES – MP+ INDEX

MERINO Superior Sires

Table 2: All time top 50 sires ranked on MP+ index

Sires entered between 1989 and 2022 (sires New in MSS29 indicated)

All MERINOSELECT Wool Types included (680 sires in total)

		All MERINO	SELECT	wooi iypes i	nciuded (oot	r sires iri t	otalj				
Rank	Sire		MP+	YCFW	ACFW	YFD	YWT	WR	YTOP	YCULL	POLL ¹
1	Boolading Blues Poll, 180418	MSS29	216	44.8	36.0	-0.3	11.6		-18	23	PH
2	Woodyarrup, 140149		215	41.6	39.3	-1.4	11.3	0.16	0	-0	НН
3	Greendale, 190435	MSS29	211	35.9	33.4	-3.1	2.8	0.01	-9	10	PH
4	Roseville Park Poll, 190072		208	43.8	37.6	-2.2	9.9	-0.14	19	-16	PH
5	Grassy Creek, 180553	MSS29	207	30.2	30.1	-1.5	9.6	0.26	2	-2	PH
6	Wattle Dale, 190730	MSS29	205	44.3	28.8	-1.4	10.4	0.10	7	-7	PH
7	Billandri Poll, 192604	MSS29	201	35.0	25.5	-1.0	11.2	0.20	30	-22	PP
8	Greendale, 150018		200	30.9	30.1	-2.5	2.2	0.04	-4	4	PH
9	Greendale, 200734	MSS29	199	27.2	29.0	-4.3	1.4	-0.03	-14	17	PH
10	Yalgoo, 170537	MSS29	198	41.0	31.6	-2.0	2.2	0.01	17	-14	PH
11	Cranmore, 190125	MSS29	197	34.8	30.8	-1.3	8.8	0.24	-6	7	HH
12	Woodpark Poll, 130431		197	28.7	17.0	-2.9	8.2	0.17	-2	3	PH
13	One Oak Poll, W17002		196	21.5	14.7	-0.5	9.5	0.49	-4	4	
14	Tallawong Merinos, 150280		195	22.5	20.1	-2.7	2.3	0.05	4	-4	PP
15	Glenerin, 170429		195	37.8	34.6	-0.3	7.4	0.13	10	-9	PP
16	Deep Dene Poll, 170472	MSS29	194	27.4	23.8	-1.6	7.0	0.06	-0	0	PH
17	Anderson Poll, 190669	MSS29	194	29.5	18.7	-1.0	13.4	0.20	10	-9	PP
18	Bundilla Poll, 171495		194	32.0	27.9	-1.3	7.7	0.31	-8	9	PP
19	Hazeldean, 12.4030		194	38.0	35.6	-1.6	2.6	0.06	16	-13	HH
20	Centre Plus WA Poll, 831327		194	35.7	26.0	-3.1	7.0	0.07	10	-9	PH
21	GRASS, Black 4		194	44.9	35.0	-0.3	6.7	0.22	-18	23	HH
22	Gelton Poll, 190140	MSS29	193	33.9	28.0	-1.5	10.6		2	-2	PH
23	Claypans Poll, 191110		192	32.4	31.5	-0.8	8.8		-5	6	PP
24	Wiringa Park Poll, 180755		191	31.6	25.6	-1.6	10.3		-6	6	PH
25	Tallawong Merinos, 180085	MSS29	191	20.6	22.7	-3.3	0.9	0.06	-4	4	PH
26	Centre Plus Poll, 707350	MSS29	191	20.4	9.4	-1.2	12.4	0.33	10	-9	PP
27	Merinotech WA Poll, 2295		190	26.7	22.1	-0.9	11.7	0.19	-3	3	PP
28	Bogo, 190391	MSS29	190	33.9	22.8	-1.6	8.6	0.11	9	-8	PH
29	The Yanko, 190310	MSS29	190	30.7	29.8	-1.1	9.9	0.11	-7	8	PH
30	Billandri Poll, 160972	MODES	189	30.2	23.6	-1.3	7.2	0.11	6	-5	PP
31	Belmont Park Poll, 190553	MSS29	189	40.0	30.6	-0.8	7.4	-0.05	-6	6	PP
32	GRASS, 192021	MSS29	189	27.6	15.9	-1.9	9.2	0.09	-3	3	PH
33	Merinotech WA Poll, 188490	MSS29	189	22.8	14.4	-0.0	12.7	0.28	-3	3	PP
34	GRASS, 122190 (P47)	MODES	189	37.0	22.5	0.5	6.6	0.16	16	-13	HH
35	Bundilla Poll, 150009		189	31.4	27.1	-0.7	7.5	0.10	-6	7	PP
36	Wallaloo Park Poll, 172032		189	26.8	26.2	-1.4	10.5	0.15	-6	-4	PH
37	Hazeldean, 000266	Mecon	189	28.1	22.1	-2.9	6.5	-0.02	1	-1	PH
	Centre Plus Poll, 907707	MSS29	188	27.5		-2.5	11.6		-9	10	PP
38	Connewarran, 0040	MSS29			22.9			0.15		-8	
39	Toland Poll, 151042		188	25.5	28.4	-2.3	6.6	0.00	9		HH
40			188	18.6	12.4	-1.5	8.4	0.38	5	-4	PH
41	Hazeldean, 000113		188	32.6	23.5	-2.6	6.5	-0.04	5	-4	PH
42	Woodyarrup, 170313		188	31.3	32.0	-1.4	7.1	0.06	1	-1	HH
43	Nerstane, 160404	MSS29	187	33.2	28.4	-2.8	6.9	0.03	-16	20	HH
44	The Mountain Dam, WYA037		187	34.6	27.2	-1.3	7.8	0.17	8	-7	PH
45	O'Brien Poll, 190455		186	31.3	23.6	-1.7	12.0	-0.01	3	-3	PH
46	Merryanbone North Poll, 200115	MSS29	186	30.3	21.3	0.3	9.5	0.20	1	-1	PP
47	Billandri Poll, 130641		186	27.5	23.3	-1.4	6.3	0.16	-2	2	PP
48	Flairdale Poll, 190401		186	36.2	28.2	-0.0	6.3	0.15	4	-4	PP
49	Petali Poll, 150697		185	24.6	11.8	-1.0	6.7	0.28	9	-8	PP
50	Greenfields Poll, 130599		185	27.6	25.5	-1.9	2.2	0.18	-6	7	PP

¹ Further information on the POLL results can be found on pages 14-15 and 78-79.



Current Sire Evaluation Entries

Greendale currently have sires 200734 and 210210 entered into the New England Merino Sire Evaluation hosted at the Swales family property 'Woodland', east of Armidale. Results from the 2022 drop have shown that 200734 was the **finest sire** in the 2022 drop at **13.9 microns**, (average of the group being 15) and cut the average for GFW and CFW. We look forward to seeing more results from the 2022 Drop and are excited to see the 2023 drop which will include Greendale 210210. This is an exciting young sire that has figures well in the Top 1% and 5%, is a double PP and will have a profound impact on our business and that of our clients. 210210 is already showing promise, being used in 3 other genetic flocks and with his progeny at Greendale looking fantastic at marking recently. What an exciting year 2024 will be for our genetic progress.

Sire Enquiries are always welcome; our 2024 Sire team will be selected in December and our Superior Sire list will be available early 2024.

Greendale 210210

Current Evaluation sites:

2023Dr New England

GREENDALE-210210

SEMEN GENOMICS

Sire:505069-2019-190435 Dam: 505069-2017-171139

TRAIT	ASBV	ACC.	PCTL.
MP+	216.10	50	TOP 5%
FP+	202.73	46	TOP 5%
YCFW	36.47	65	TOP 5%
ACFW	35.66	61	TOP 5 %
YFD	-2.92	75	TOP 5 %
AFD	-2.84	70	TOP 10%
POLL	PP		







Greendale 200734

Current Evaluation sites:

• 2022Dr New England

GREENDALE-200734

POLL

SEMEN GENOMICS MSS

Sire:505069-2017-170002 Dam:505069-2015-150254

РΗ

TRAIT	ASBV	ACC.	PCTL.
MP+	195.95	64	TOP 5 %
FP+	194.66	62	TOP 5 %
YCFW	26.15	83	TOP 20%
ACFW	28.01	76	TOP 10%
YFD	-4.39	89	TOP 5 %
AFD	-4.36	84	TOP 5 %





SEMEN AVAILABLE



Greendale 190435 'Curve Bender'

Current Evaluation sites:

2021Drop Southwest Slopes

GREENDALE-190435

POLL

SEMEN GENOMICS MSS

Sire: 505069-2016-160053 Dam: 505069-2015-150271

TRAIT	ASBV	ACC.	PCTL.
MP+	207.34	75	TOP 5 %
FP+	197.37	76	TOP 5%
YCFW	34.95	91	TOP 5%
ACFW	32.70	88	TOP 5%
YFD	-3.10	96	TOP 5%
AFD	-2.91	94	TOP 10%



